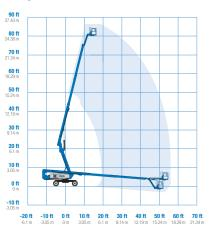
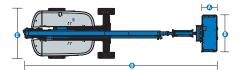
Genie® S®-80 J & S-80 J TraX™

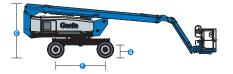
Specifications

Models	S-80 J & S-80 J TraX		
Measurements	US	Metric	
Working height max. ⁽¹⁾	86 ft 5 in	26.51 m	
Working height max.(TraX) ⁽¹⁾	86 ft 7 in	26.56 m	
Platform height max.	80 ft 5 in	24.51 m	
Platform height max.(TraX)	80 ft 7 in	24.56 m	
Horizontal reach max.	54 ft 9 in	16.69 m	
A Platform length (8 ft/6 ft)	3 ft/2 ft 6 in	0.91 m/0.76 m	
Platform width (8 ft/6 ft)	8 ft/6 ft	2.44 m/1.83 m	
• Height - stowed (tires)	9 ft	2.74 m	
Height - stowed (TraX)	9 ft 4 in	2.84 m	
Length - stowed (tires)	34 ft 3 in	10.44 m	
Length - stowed (TraX)	34 ft 3 in	10.44 m	
Length - storage/transport (jib tucked under)	26 ft 2 in	7.98 m	
Width (tires)	8 ft 2 in	2.49 m	
🕒 Width (TraX)	8 ft 1 in	2.46 m	
Wheelbase	10 ft	3.05 m	
G Ground clearance - center (tires)	14 in	0.36 m	
Ground clearance - center (TraX)	18 in	0.46 m	
Height under counterweight	3 ft 7 in	1.09 m	

Range of motion S-80 J/S-80 J TraX







Productivity			
Lift capacity max unrestricted	660 lb	300 kg	
Number of Platform Occupants	2		
Platform rotation	160°		
Jib length	6 ft	1.83 m	
Vertical jib rotation (up/down)	130°		
Turntable rotation	353°		
Turntable tailswing	8 ft 4 in	2.54 m	
Drive speed - stowed (tires)	3.0 mph	4.8 km/h	
Drive speed - stowed (TraX)	1.95 mph	3.14 km/h	
Drive speed - raised (tires)	0.72 mph	1.6 km/h	
Drive speed - raised (TraX)	0.63 mph	1.01 km/h	
Gradeability - stowed ⁽²⁾	45 %		
Tilt sensor activation (front to back/side to side)	4.5°/4.5°		
Turning radius - inside/outside (tires)	15 ft 6 in/25 ft 7.22 in	4.70 m/7.80 m	
Turning radius - inside/outside (TraX)	16 ft 3.5 in/26 ft 6 in	4.97 m/8.08 m	
Tires	355/55D625		
Track system - 4 points	TraX		

Power

Power	Diese	
Hydraulic tank capacity	23 gal	87 L
Fuel tank capacity	30 gal	114L

Weight⁽³⁾ and Floor Loading⁽⁴⁾

Weight (tires)	24,500 lb	11,113 kg
Weight (TraX)	29,588 lb	13,421 kg
Tire contact pressure	91 psi	627 kPa
Track contact pressure	33 psi	227.5 kPa
Occupied floor pressure (tires)	243 psf	11.61 kPa
Occupied floor pressure (TraX)	291 psf	13.93 kPa

Sound and Vibration Levels

83.4 dBA		
75.5 dBA		
$< 2.5 \text{m/s}^2$	$< 2.5 \text{m/s}^2$	
	75.5	

(1) The metric equivalent of working height adds 2m to platform height. The imperial equivalent adds 6ft to platform height. (2) Gradeability applies to driving on slopes and may vary depending on options and machine configurations.

(a) Weight refers to standard configuration and may vary depending on options and machine configurations.
(b) Weight refers to standard configuration and may vary depending on options and/or country standards.
(c) Floor loading information is approximate and may vary depending on options and machine configurations. It should be used only with adequate safety factors.



Genie[®] S[®]-80 J & S-80 J TraX[™]

SKU: Standard Model

- S80J0001AF0041: S-80 J, 4WD
 - * Build to Order

Op	tion availability	S	S+	Bt0
			~	~
	49 hp, 36.5 kW Deutz D436, diesel, China Stage III		V	
	Cold weather package			0
er	Diesel air intake pre-cleaner			0
Power	Positive air shutdown system			
ď	Anti-restart engine protection	/	V	
		/	V	~
	In cylinder glow plug (diesel only)	/	V	V
_				
	6ft/1.83m dual-entry platform with side swing gate	/	~	0
	8ft/2.44m tri-entry platform with side swing gate Dual axis joystick steering	,	~	<u>v</u>
	Thumb rocker steering		V	0
	Air line to platform			0
	Control box covers			0
	Lift Guard Full Mesh panels			0
	Lift Guard Half Mesh panels			0
6	Light Package: drive and work lights			0
Platform	Platform auxiliary top rail			0
Ę	Lift Power 3kW AC Generator, 110V/60Hz			ŏ
B	Lift Power 3kW AC Generator. 220V/50Hz			ŏ
	Lift Power 12kW Welder Ready AC Generator			ŏ
	Drive enable system	/	V	~
		/	V	V
		/	V	V
	Lift Tools Work Trav	/	V	V
	Platform load sense system	/	V	V
		/	\checkmark	V
	Self-leveling platform	/	V	V
	Lift Connect Telematics			0
	Telematics-ready	/	V	~
	Lift Connect with Access Manager upgrade			0
	Biodegradable hydraulic oil			0
	Cold weather hydraulic oil			0
	Fire resistant hydraulic oil			0
	Rough terrain, foam-filled tires	/	~	~
	Rough terrain, foam-filled, non-marking tires			0
S	TraX track drive system			0
SSi	Deluxe hostile environment kit			0
Chassis	Hostile environment kit			0
O	2 speed wheel motors	/	V	V
		/	V	V
	Alarm package: includes flashing beacon and travel alarm	/	\checkmark	V
		/	\checkmark	~
		/	\checkmark	~
		/	V	V
		/	V	V
		/	V	V
	Tech Pro Link connector	/	\checkmark	V

S Standard S+ Standard + Bt0 Build to Order Standard Features O Options



660lb/300kg Capacity Low Transport Weight Jib

Simple Design & Maintenance



Genie Genuine Accessories⁽¹⁾

- Lift Tools Productivity Tools
- Tech Pro Link Handheld Device

(1) More accessories available from Genie Genuine Parts.

Product specifications are subject to change without notice or obligation. Photographs and/or drawings herein are for illustrative purposes only. Refer to the appropriate Operator's Manual for instructions on proper equipment use. Failure to follow instructions in the Operator's Manual may result in serious injury or death. The only warranty applicable to our equipment is the standard written warranty applicable to the particular product and sale and we make no other warranty, express or implied. Products and services listed may be trademarks, service marks or trade names of Terex Corporation and/or their subsidiaries in the USA and many other countries. Terex, Genie, Quality By Design, Xtra Capacity, Lift Power, Lift Guard, Lift Tools, Lift Connect and Tech Pro Link are registered trademarks of Terex Corporation or its subsidiaries.

09/24

