# Genie<sup>®</sup> S<sup>®</sup>-85 XC<sup>™</sup> FE & S-85 XC E


#### **Specifications**

| Models  | S-85 XC FE & S-85 XC E |               |  |
|---|------------------------|---------------|--|
| Measurements                                  | US                     | Metric        |  |
| Working height max.(1)                        | 91 ft                  | 27.91 m       |  |
| Platform height max.                          | 85 ft                  | 25.91 m       |  |
| Horizontal reach max.                         | 74 ft 6 in             | 22.71 m       |  |
| Below ground reach                            | 8 ft 8 in              | 2.64 m        |  |
| A Platform length (8 ft/6 ft)                 | 3 ft/2 ft 6 in         | 0.91 m/0.76 m |  |
| B Platform width (8 ft/6 ft)                  | 8 ft/6 ft              | 2.44 m/1.83 m |  |
| C Height - stowed                             | 9 ft 4 in              | 2.84 m        |  |
| Length - stowed                               | 41 ft 9 in             | 12.37 m       |  |
| Length - storage/transport (jib tucked under) | 34 ft 6 in             | 10.51 m       |  |
| 3 Width                                       | 8 ft 2 in              | 2.49 m        |  |
| 🕞 Wheelbase                                   | 10 ft                  | 3.05 m        |  |
| G Ground clearance - center                   | 16.8 in                | 0.42 m        |  |
| Height under counterweight                    | 3 ft 11 in             | 1.19 m        |  |

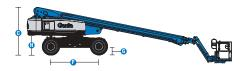
#### **Productivity**

| Lift capacity max unrestricted                         | 660 lb                | 300 kg        |  |  |
|--|-----------------------|---------------|--|--|
| Lift capacity max restricted                           | 1,000 lb              | 454 kg        |  |  |
| Number of Platform Occupants (restricted/unrestricted) | 3/2                   |               |  |  |
| Platform rotation                                      | 160°                  |               |  |  |
| Jib length   | 5 ft                  | 1.52 m        |  |  |
| Vertical jib rotation (up/down)                        | 133°                  |               |  |  |
| Turntable rotation                                     | 360°                  |               |  |  |
| Turntable tailswing                                    | 5 ft 9 in             | 1.75 m        |  |  |
| Drive speed - stowed                                   | 3.0 mph               | 4.8 km/h      |  |  |
| Drive speed - raised                                   | 0.5 mph               | 0.2 m/s       |  |  |
| Gradeability - stowed <sup>(2)</sup>                   | 45 %                  |               |  |  |
| Tilt sensor activation (front to back/side to side)    | 7°/5°                 |               |  |  |
| Turning radius - inside/outside                        | 11 ft 6 in/22 ft 3 in | 3.50 m/6.78 m |  |  |
| Tires  | 18-710                |               |  |  |
|  |                       |               |  |  |

#### Range of motion S-85 XC







#### **Power**

| Drive System                             | 48V 3-Phase AC        |       |  |
|--|-----------------------|-------|--|
| Battery Pack, Electric (high capacity)   | 48V DC (8×6V), Li-ion |       |  |
| Battery Pack, Hybrid (standard capacity) | 48V DC (8×6V), Li-ion |       |  |
| AC generator, Hybrid                     | Diesel                |       |  |
| Auxiliary power unit, Hybrid             | 48V DC (4×12V)        |       |  |
| Hydraulic tank capacity                  | 28 gal                | 106 L |  |
| Fuel tank capacity                       | 17 gal                | 64 L  |  |
|  |                       |       |  |

#### Weight(3) and Floor Loading<sup>(4)</sup>

| Weight, Electric        | 38,908 lb | 17,648 kg |
|-------------------------|-----------|-----------|
| Weight, Hybrid          | 39,592 lb | 17,958 kg |
| Tire contact pressure   | 198 psi   | 1365 kPa  |
| Occupied floor pressure | 395 psf   | 18.9 kPa  |
|                         |           |           |

#### **Sound and Vibration Levels**

| Sound Pressure level (ground workstation), Electric/Hybrid   | < 70 dBA/83 dBA          |                      |
|--|--------------------------|----------------------|
| Sound Pressure level (platform workstation), Electric/Hybrid | < 70 dBA/72 dBA          |                      |
| Vibrations   | 1.15 ft/s <sup>2</sup> 0 | .35 m/s <sup>2</sup> |

(1) The metric equivalent of working height adds 2m to platform height. The imperial equivalent adds 6ft to platform height. (2) Gradeability applies to driving on slopes and may vary depending on options and machine configurations.

(a) Weight refers to standard configuration and may vary depending on options and machine configurations.
 (b) Weight refers to standard configuration and may vary depending on options and/or country standards.
 (c) Floor loading information is approximate and may vary depending on options and machine configurations. It should be used only with adequate safety factors.





## Genie<sup>®</sup> S<sup>®</sup>-85 XC<sup>™</sup> FE & S-85 XC E

### SKU: Standard Model

- S85XCFE1UG0011: S-85 XC FE, Hybrid, Std. Lithium Battery, 4WD, RT NM tyres
- S85XCFE1UG0010: S-85 XC FE, Hybrid, Std. Lithium Battery, 4WD, RT NM tyres, 7.5kW Lift Power

#### \* Build to Order

| Op   | tion availability  | S                     | S+ | Bt0    |
|--|--|-----------------------|----|--------|
|  | 24.8 hp, 18.5 kW, Kubota D1105, Diesel, T4i/T4f, Stage IIIA/V, CN IV (Hybrid model only) | <i>v</i>              | V  | V      |
|  | Lithium-Ion Maintenance-Free Battery   |                       | V  | V      |
| 48V solid state battery charger 1.2 kW (Standard on Hybrid)<br>48V solid state battery charger 3.3 kW (Standard on Electric)*                                  |  | ~                     | V  | V      |
|  |  | <b>v</b>              | V  | V      |
| L_   | Battery Isolation Kit  | <b>v</b>              | V  | V      |
| Power  | Battery and Starter Isolation Kit  |                       |    | 0      |
| 0  | Power inverter, 2kW, 110V/50Hz   |                       |    |        |
| -  | Power inverter, 2kW, 120V/60Hz   |                       |    | 0      |
|  | Power inverter, 2kW, 220V/50Hz   | マ<br>マ                | V  | V      |
|  | 48V DC auxiliary power unit  |                       | V  | V      |
|  | Charge Port  | <b>v</b>              | V  | V      |
|  | Low voltage interrupt (LVI) with battery charge indicator (BCI)                          | <b>v</b>              | V  | V      |
|  | 8ft/2.44m tri-entry platform with side swing gate  | <b>v</b>              | V  | V      |
|  | Half Mesh Aluminium 8FT TRI-ENTRY Platform Kit   | <b>v</b>              | ~  | V      |
|  | Thumb rocker steering  | <b>v</b>              | V  | V      |
|  | 240Volt Power To Platform Kit  |                       | 0  | 0      |
|  | Airline to platform  |                       |    | 0      |
|  | Harness Container Double   |                       |    | 0      |
|  | Harness Container Single Kit   |                       |    | 0      |
|  | Harness Fall Arrest Lanyard  |                       |    | 0      |
| E  | Platform Worklights  |                       | 0  | 0      |
| or   | White Noise Alarm Kit  | <b>v</b>              | V  | ~      |
| Platform   | Lift Power 7kW Welder Ready AC Generator   |                       | 4  | 0      |
| đ  | 660lb/300kg & 1000lb/454kg dual load capacity with automatic envelope control            | マ<br>マ                | V  | V<br>V |
|  | AC Power cord to platform<br>Control box covers (Ground and Platform)                    | ~                     | V  | V      |
|  | Drive enable system  | ~                     | V  | V      |
|  | Horn   | ~                     | ~  | ~      |
|  | Lift Guard Contact Alarm   | ~                     | V  | V      |
|  | Lift Tools Work Tray   |                       | 0  | 0      |
|  | Platform load sense system   | <i>v</i>              | V  | V      |
|  | Proportional controls  | ~                     | V  | V      |
|  | Self-leveling platform   | <b>v</b>              | V  | V      |
|  | Telematics-ready connector   | V                     | V  | V      |
|  | Lift Connect Telematics  |                       | 0  | 0      |
|  | Lift Connect with Access Manager upgrade   |                       | 0  | Õ      |
|  | Rough terrain, foam-filled, non-marking tyres  | V                     | V  | V      |
|  | Chassis tilt lift and drive function cut-out   | ~                     | V  | V      |
|  | Jump Start Receptacle Kit  |                       | 0  | 0      |
|  | Drive Lights   |                       |    | 0      |
|  | Fire Extinguisher 4.5KG  |                       |    | 0      |
| 0  | Wheel Chock Kit  |                       |    | 0      |
| SS   | Wheel Chock Kit<br>Wheel Nut Indicator<br>Active oscillating axle                        |                       | 0  | 0      |
| ha   | Active oscillating axle  | <ul> <li></li> </ul>  | V  | V      |
| Alarm package: includes flashing beacon and travel alarm     Chassis tilt drive function cut-out     Descent, tilt and motion alarm     Electric brake release |  | ~                     | V  | V      |
|  |  | <ul> <li>✓</li> </ul> | V  | V      |
|  | <b>V</b>   | V                     | V  |        |
|  | <b>v</b>   | V                     | V  |        |
| Hydraulic oil cooler   |  | V<br>                 | V  | V      |
|  |  | マ<br>マ                | V  | V<br>V |
|  | Sealed AC electric drive motors  | <i>v</i>              | V  | V      |
|  | Tech Pro Link connector  | ~                     | V  | V      |
|  |  |                       | Ŧ  |        |

\*Optional on Hybrid when equipped with XC Battery




- S85XCE01UE0010: S-85 XC E, Electric, XC Lithium Battery, 4WD, RT NM tyres
- S85XCE01UE0012: S-85 XC E, Electric, XC Lithium Battery, 4WD, RT NM tyres, 7.5kW Lift Power



Low Emissions





#### Genie Genuine Accessories<sup>(1)</sup>

- Lift Tools Productivity Tools
- Lift Connect Telematics
- Tech Pro Link Handheld Device

(1) More accessories available from Genie Genuine Parts.

Product specifications are subject to change without notice or obligation. Photographs and/or drawings herein are for illustrative purposes only. Refer to the appropriate Operator's Manual for instructions on proper equipment use. Failure to follow instructions in the Operator's Manual may result in serious injury or death. The only warranty applicable to our equipment is the standard written warranty applicable to the particular product and sale and we make no other warranty, express or implied. Products and services listed may be trademarks, service marks or trade names of Terex Corporation and/or their subsidiaries in the USA and many other countries. Terex, Genie, Quality By Design, Xtra Capacity, Lift Power, Lift Guard, Lift Tools, Lift Connect and Tech Pro Link are registered trademarks of Terex Corporation or its subsidiaries.

01/25



© 2025 Terex Corporation

