Genie® Z®-34/22N

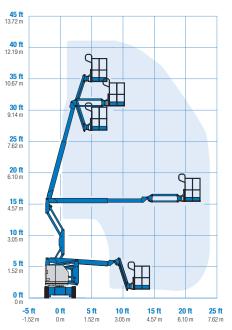
Specifications

Models	Z-34/22N	
Measurements	US	Metric
Working height max. ⁽¹⁾	40 ft 6 in	12.52 m
Platform height max.	34 ft 6 in	10.52 m
Horizontal reach max.	22 ft 3 in	6.78 m
Up and over clearance max.	15 ft 3 in	4.65 m
O Platform length	2 ft 6 in	0.76 m
B Platform width	4 ft 8 in	1.42 m
C Height - stowed (tires)	6 ft 7 in	2.00 m
Length - stowed (tires)	18 ft 9 in	5.72 m
Storage height	7 ft 5 in	2.26 m
Storage length	13 ft 9 in	4.19 m
G Width	4 ft 10 in	1.47 m
() Wheelbase	6 ft 2 in	1.88 m
Ground clearance - center	5.5 in	0.14 m

Productivity

Lift capacity max unrestricted	500 lb	227 kg		
Platform rotation	180°			
Jib length	4 ft	1.22 m		
Vertical jib rotation	139°			
Turntable rotation	355°			
Turntable tailswing	0 in	0 cm		
Drive speed - stowed ⁽²⁾	4.0 mph	6.4 km/h		
Drive speed - raised	0.68 mph	1.1 km/h		
Gradeability - stowed ⁽²⁾	35 %			
Tilt sensor activation (front to back/side to side)	2.5°- 4.	2.5°- 4.5°/4.5°		
Turning radius - inside/outside	7 ft/13 ft 5 in	2.13 m/4.08 m		
Tires (solid, non-marking)	22×7×17.75 in	56×18×45 cm		

Range of motion Z-34/22N



Power

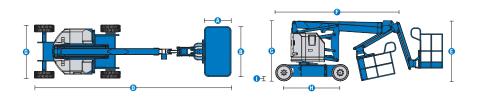
Power	48V DC (8×6V 315Ah)	
Auxiliary power unit	24V DC	
Hydraulic tank capacity	4 gal	15.1 L

Weight⁽³⁾ and Floor Loading⁽⁴⁾

Weight (tires)	11,415 lb	5,178 kg
Tire contact pressure	103 psi	710 kPa
Occupied floor pressure (tires)	308 psf	14.75 kPa

Sound and Vibration Levels

Sound Pressure level (ground workstation)	< 70 dBA	
Sound Pressure level (platform workstation)	< 70 dBA	
Vibrations	8 ft 2 in/s ²	2.5 m/s ²



(1) The metric equivalent of working height adds 2m to platform height. The imperial equivalent adds 6ft to

(1) The field equivalent of working height adds 2 in to platform height. The imperial equivalent adds on to platform height.
 (2) Gradeability applies to driving on slopes and may vary depending on options and machine configurations. See operator's manual for details regarding slope ratings.
 (3) Weight refers to standard configuration and may vary depending on options and/or country standards.
 (4) Floor loading information is approximate and may vary depending on options and machine configurations. It should be used only with adequate safety factors.





Genie® Z®-34/22N

SKU: Standard Model


- Z34N0001AE0021: Z-34/22N, DC Power, 2WD
 - * Build to Order

Opt	tion availability	S	S+	Bt0
Power	Standard FLA flooded lead acid battery	V	V	V
	AGM Maintenance-free batteries			0
	Battery charge indicator (BCI)			0
	Low voltage interrupt (LVI) with battery charge indicator (BCI)			0
	Power Inverter, 800W, 120V AC, 60Hz			0
	3ft 10in/1.17m steel platform			0
	4ft 8in/1.42m steel platform	 Image: A second s	V	V
	Air line to platform			0
	Aircraft protection kit			0
	Control box covers			\circ
	Lift Guard Half Mesh panels with swing gate			0
	Light Package: drive and work lights			0
E	Platform auxiliary top rail			0
Jatform	Platform swing gate			0
atf	4ft/1.2m Jib	 Image: A start of the start of	V	V
E	AC Power cord to platform	~	V	\sim
	Drive enable system	v	V	V
	Horn	 Image: A start of the start of	~	V
	Lift Guard Contact Alarm	 Image: A second s	~	V
	Platform load sense system	 Image: A second s	~	V
	Proportional controls	 Image: A start of the start of	~	V
	Self-leveling platform	 Image: A second s	~	V
	Travel alarm package: flashing beacons, descent, travel and tilt alarms	~	V	V
	Lift Connect Telematics			0
	Lift Connect with Access Manager upgrade			0
	Biodegradable hydraulic oil			0
S	Cold weather hydraulic oil			0
SS	Fire resistant hydraulic oil			0
Chassis	Hostile environment kit			0
O	Chassis tilt drive function cut-out	v	V	V
	Dual parallelogram lift linkage	v	V	V
	Hour meter	v	V	V
	Solid, non-marking tires	v	V	V

S Standard S+ Standard + Bt0 Build to Order ✓ Standard Features ○ Options

Quiet Operation





Narrow Access

Genie Genuine Accessories⁽¹⁾

- Lift Tools Productivity Tools
- Tech Pro Link Handheld Device

(1) More accessories available from Genie Genuine Parts.

Product specifications are subject to change without notice or obligation. Photographs and/or drawings herein are for illustrative purposes only. Refer to the appropriate Operator's Manual for instructions on proper equipment use. Failure to follow instructions in the Operator's Manual may result in serious injury or death. The only warranty applicable to our equipment is the standard written warranty applicable to the particular product and sale and we make no other warranty, express or implied. Products and services listed may be trademarks, service marks or trade names of Terex Corporation and/or their subsidiaries in the USA and many other countries. Terex, Genie, Quality By Design, Xtra Capacity, Lift Power, Lift Guard, Lift Tools, Lift Connect and Tech Pro Link are registered trademarks of Terex Corporation or its subsidiaries.

04/22



